

MANIBEN NANAVATI WOMEN'S COLLEGE

Vallabhbhai Road, Vile Parle-(W), Mumbai-400056. Tel: 022 26128841/022 26122679/ 022 26125941 Email: <u>mnwcollege@hotmail.com</u> Website: <u>mnwc.edu.in</u>

MNWC Student Satisfaction Report 2022-2023

The IQAC of Maniben Nanavati Women's college and the feedback committee conducted the student satisfaction survey for the year 2022-2023 from the final year students in April 2023. The respondents included final year students of the BA, B.Com, BMS, B.Design, TYBAFI, MA, M.Com and PG.Ecce .The survey consisted of 20 items based on the questionnaires published by National Assessment & Accreditation Council (NAAC's) for Higher Education Institutions. The survey has been analysed below in tabular format and graphical representations.

Item no	Item description	Total respo ndents	85- 100%	70-84%	55-69%	30- 54%	Belo w 30 %	
1	How much of the syllabus was covered in the class?	148	107	33	7	1	0	
			72.3%	22.3%	4.7 %	0.7%	0%	
Item no	Item description	Total respondents	Always efficient	Sometimes efficient	Just Satisfactory		Generally inefficient	
2	How well were the teachers able to	148	108	34	4	2		
	communicate?		73%	23%	2.4%	1.4 %		
Item no	Item description	Total respondents	Always		Usually fair	Sometimes fair		
3	Fairness of the internal evaluation process by the teachers	148	101		37	37 10		
			68.2%		25 %	6.8 %		
Item no	Item description	Total respondents	Yes		Maybe	No		
4	The institute takes active interest in promoting internship,	148	112		26	10		
	student exchange, field visit opportunities for students		75	.7 %	17.6	6.8		

Item no	Item description	Total respondents	Yes	Maybe	No		
5	Is Syllabus Well-						
-	planned?	148	106	31	11		
	pression		100	51	11		
			71.6 %	20.9 %	7.4 %		
Item	Item description	Total	Yes	Maybe	No		
no		respondents					
6	Is Syllabus Need				12		
	Based?	148	98	38			
					8.1 %		
			66.2 %	25.7%			
Item	Item description	Total	Yes	Maybe	No		
no	D	respondents			e en de serva dat a		
7	Does syllabus prepare	1.40	0.5				
	for career readiness?	148	96	40	12		
			<				
L	I. I		64.9%	27%	8.1%		
Item	Item description	Total	Yes	1.1	No		
no 8	Are Deseures	respondents	and a stand weather and				
0	Are Resources	148	122		16		
	available to complete		132				
	syllabus?						
			90.2.0/		10.0.0/		
			89.2 %		10.8 %		
Item	Item description	Total	Yes		No		
no	nem description	respondents	Ies	if the base of the second	IVO		
9	The College has	respondentis					
<i>,</i>	conducted online						
	classes, given		142		6		
	assignments and conducted		172				
	examinations in the	148					
	online mode during the						
	COVID-19 pandemic		95.9%	4.1 %			
	for an uninterrupted						
	learning experience.						
Item	Item description	Total	Yes		No		
no		respondents	a national	Refug			
10	During the COVID						
	pandemic, has the		111	37			
	college collected						
	information of your	148					
		1			25%		
	well-being and		75%		25%		

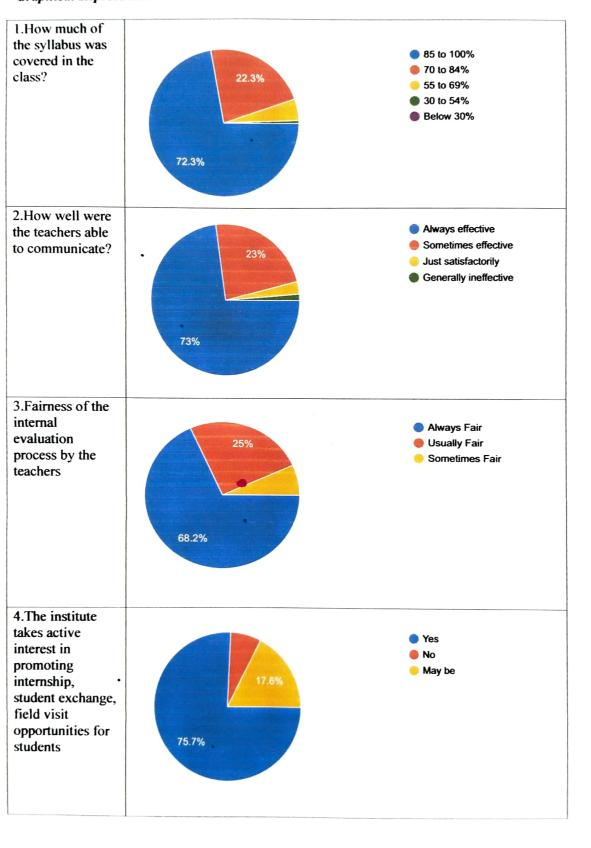
Item	Item description	Total	Strongly	Agree	Neutral	Disagree		
no	the second of the second	respondents	Agree	Part and the second		10	disagree	
11	Teachers encourage you to participate in extracurricular activities.		38	82	23	0	5	
		148	25.7%	55.4%	12.5%	0%	3.4%	
Item	Item description	Total	Strongly	Agree	Neutral	Disagree	Strongly	
no	and the second	respondents	Agree		Special provides	Contra Martin	disagree	
12	The college provides you with opportunities to grow while you learn		30	77	30	5	6	
		148	20.3%	52 %	20.3 %	3.4 %	4.1%	
Item	Item description	Total	Great	moderate	somewh	Very	Not at	
no		respondents	extent		at	little	all	
13	Your learning experience is enhanced by use of student centric methods, such as experiential learning, participative learning and problem solving methodologies by the institute/ teachers.	148	54	60	25	7	2	
			36.5%	40.5%	16.9%	4.7%	1.4 %	
Item no	Item description	Total respondents	Great extent	moderate	somewh at	Very little	Not at all	
14	The College/ teachers make efforts to inculcate soft skills, life skills and employability skills to make you ready for work on a global platform.	148	75	50	17	4	2	
			50.7%	33.8 %	11.5%	2.7%	1.4%	
Item	Item description	Total		Yes		No		
<i>no</i>	Concents tought to serve	respondents			And	A. A. M. H.	- selation and a	
15	Concepts taught to you are supplemented with examples and 148 applications.		143			5		
			96.6%			3.4%		
Item	Item description	Total	Yes			No		
no	T 1 11 10	respondents				1. 1. 1. 1. 1.	and participants	
16	Teachers identify your strengths and encourage you to improve further	148		136		12		
	Improve further			91.9%		8.1 %		

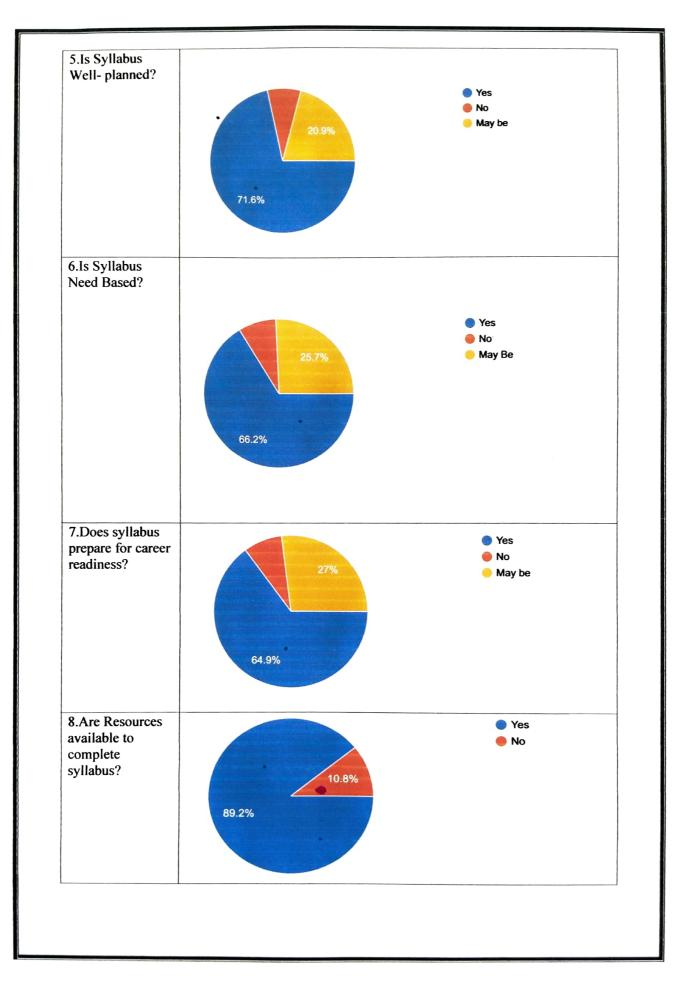
Item no	Item description	Total respondents	Strongly Agree	Agre	e	Neutral	Disagre	e Strongly disagree	
17	The overall quality of the teaching learning process in the College is very good	148	38	79		25	1	5	
			25.7%	53.49	%	16.9 %	0.7 %	3.4 %	
Item no	Item description	Total respondents	3			2		1	
18	Rate Library Facilities Available 3=very good	148	43		84		22		
	2=average l=below average		28.4%		56.8%			14.9%	
Item no	Item description	Total respondents	3			2		1	
19	Office- Co-operation from the office staff		57		70		21		
	3=very good 2=average 1=below average		38.5 %			47.3 %		14.2 %	
Item no	Item description	Total respondents	3			2		1	
20	Office- Is information shared properly	148	54			66		28	
	3=very good 2=average 1=below average		36.5	%		44.6%		18.9%	

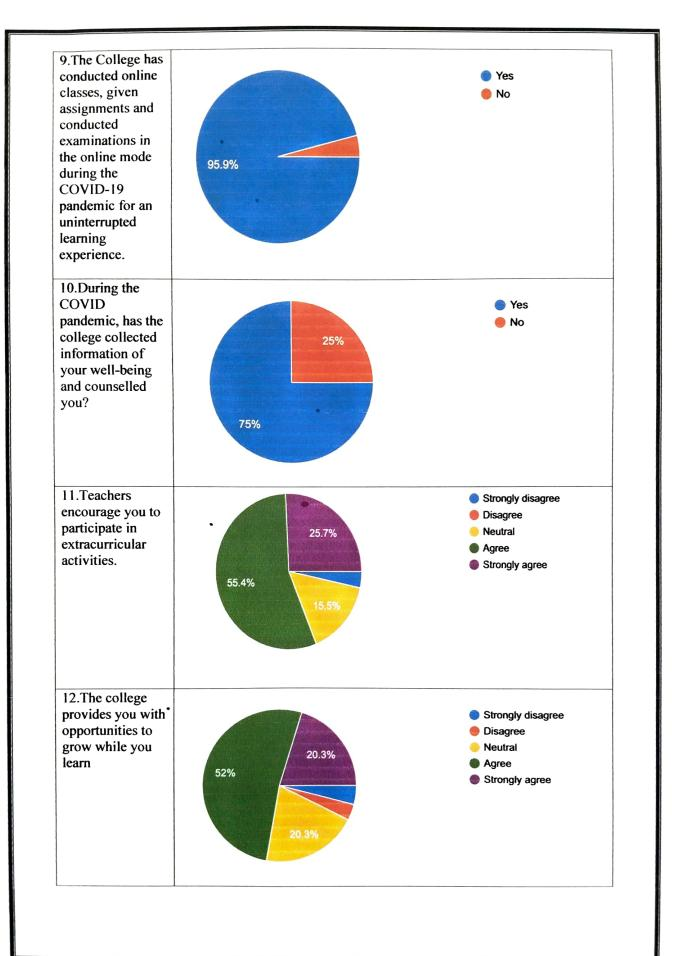
PPINEON

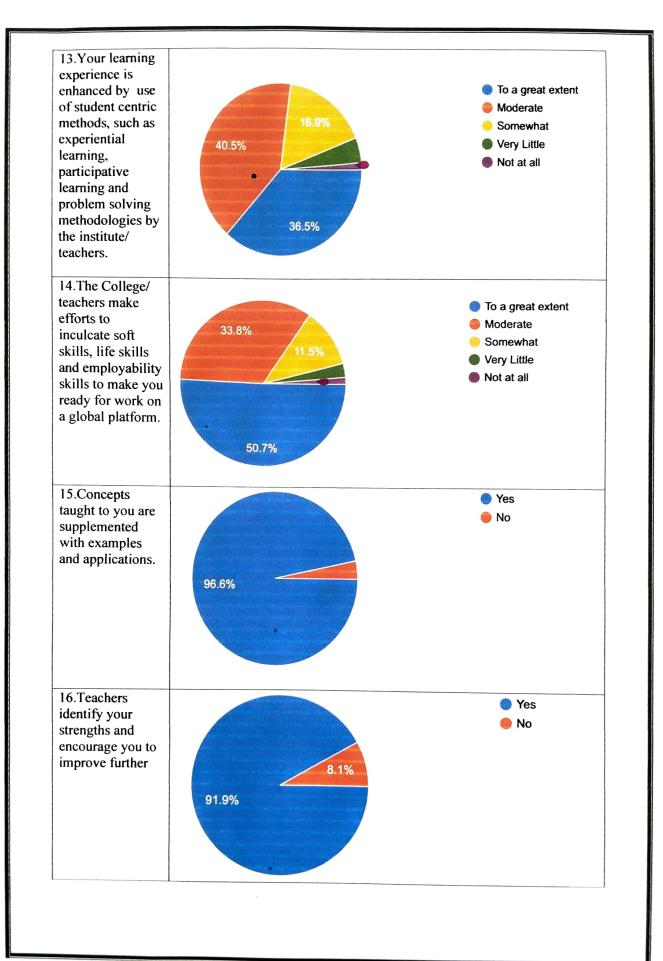
Dr. (Mrs.) Rajshree P. Trivedi Principal Maniben Nanavati Women's College, Vile Parle (West), Mumbai - 400 056.

Graphical Representation









.

